

JSC Bank of Georgia investor presentation

Introduction to Bank of Georgia

The leading universal bank in Georgia

- Mo.1 by assets (33.0%), (1) loans (31.8%), (1) client deposits (28.3%) (1) and equity (38.6%) (1)
- M Leading retail banking, with top brand, best distribution network and broadest range of services of any bank in Georgia

	December	September	December
	2009	2009	2008
Retail Accounts	999,000+	895,000+	866,000+
™ Cards Outstanding	537,000+	569,000+	639,000+
⊮ Branches	141	140	151
▼ ATMs	382	394	416

- M Leading corporate bank with approximately 82,000 legal entities and over 153,000 current accounts
- M Leading card-processing, leasing, insurance and wealth management services provider
- Banking operations in Ukraine and Belarus, with BG Bank (Ukraine) and BNB (Belarus) accounting for less than 10% of BoG's consolidated total assets
- Me The only Georgian entity with credit ratings from all three global rating agencies
 - S&P: 'B/B' at the sovereign ceiling
 - Fitch Ratings: 'B/B'
 - Moody's: 'B3/NP (FC)' & 'Ba3/NP (LC)'
- Multiple Listed on the London Stock Exchange (GDRs) and Georgian Stock Exchange
 - Market Cap (LSE) US\$ 313 mln as of 25 February 2010
 - Approximately 95% free float
- M Issue of the first ever Eurobonds in Georgia
 - Bloomberg: BKGEO; 5 year, 9%, US\$200 mln
 - B/Ba2/B (composite B+)

⁽¹⁾ All data according to the NBG as of 31 December 2009





The Georgian Economy

Georgia's Economy - Basic Facts

- Marea: 69,700 sq km
- Population: 4.4 million (as of January 1, 2009)
- ✓ Life expectancy: 76.5 years
- M Official language: Georgian
- M Literacy: 100%
- M Capital: Tbilisi
- Currency (code): Lari (GEL)
- **M** GDP (2009F): US\$12.3 billion
- GDP real growth rate 2009F: -4%
- MGDP per capita 2009F (market): US\$ 2,802
- **M** GDP per capita 2009F (PPP): US\$ 4,747
- MCurrent account deficit 2009F: US\$ 1.6bn, 12.8% of GDP
- MBudget Deficit 2009F: 9.5% of GDP
- Inflation rate (October, 12-month rate) 2009: 3.2%
- External public debt / GDP 2009F: 27%

Key drivers of economic growth

Export-led growth with sufficient diversity

- Agricultural product exports of US\$282m in 2009
- Ferroalloy exports of US\$426m in 2008
- Aircraft, rail car, vessels and vehicles exports of US\$122m in 2008 and US\$107m in 2009
- Fertilizers exports of US\$105m in 2008 and US\$60m 2009
- Machinery exports of US\$29m in 2008 and US\$30m in 2009
- Oil and gas pipelines
 - Russia-Georgia-Armenia pipeline 5.8 bcm/year
 - Shah-Deniz (BTE) gas pipeline 6.6 bcm/year
 - Iran-Azerbaijan-Georgia (IAG) gas pipeline 3.5
 bcm/year
 - Baku-Supsa oil pipeline 5.75 mt/year
 - Baku-Tbilisi-Ceyhan (BTC) oil pipeline 50 mt/year
- Huge untapped hydro-power resources only 18% of Georgia's hydro potential is being utilized

Increasing domestic consumption

- Consumer spending in 2008 US\$3.8bn
 - estimated average household size of 3.7, far higher than in most CEE/CIS peers
 - new construction has not caught up with the cumulative deterioration of the Soviet-built housing stock
 - less than 18,000 households (out of the estimated total of 1.3 million) have mortgages
- Consumer debt per capita (including mortgages) stood at US\$92 as of 31 December 2009
- Organized retail trade (supermarkets, hypermarkets, consumer electronics & white goods, etc) account for a low share of total

Economic growth is supported by

- § FDI expected at US\$ 0.8 bn in 2010
- § Free industrial zones created around Poti (port), Kutaisi (second largest city) etc. (Tax rates in zones largely 0%)
- § Net transfers from abroad
- § Increasing consumer spending
- § Sustained government spending

Source: Ministry of Economic Development, Ministry of Finance, State Statistics Department



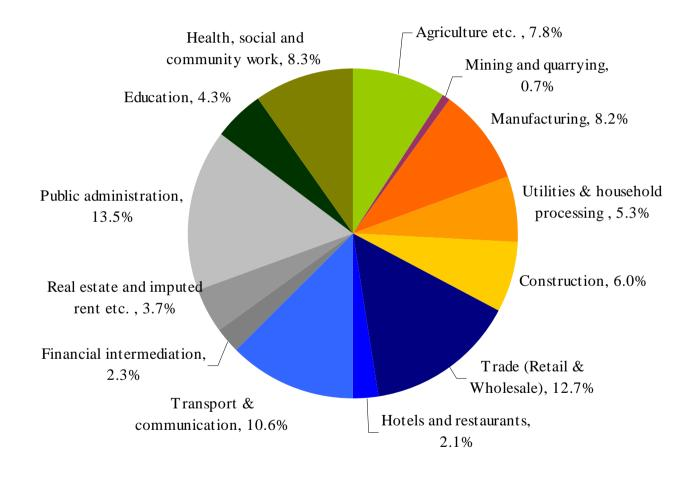
Libertarian economic policies kick-start modernization

- Tax and tax rates slashed
 - Mow only 6 taxes, down from 21
 - Flat personal income tax of 20% (to come down to 15% by 2013)
 - Corporate income tax 15%
 - M By 2012, no taxes on dividends, interest income, or world-wide income
 - "Liberty Act":
 - Referendum is required for an increase in tax rates
 - Budget expenditure capped at 30% of GDP (FY 2012)
 - Budget deficit capped at 3% of GDP (FY2012)
 - Public debt capped at 60% of GDP (FY2012)
 - M Budget earmarks are limited
- M Red tape and import duties cut
 - M Customs code harmonized with EU. Customs procedures reduced from 15 to 7
 - M Capital controls abolished
 - M Corruption significantly reduced
 - In the World Bank's Ease of Doing Business survey in 2009 Georgia was 11th (out of 183), from 112th in 2005
 - In the 2009 Transparency International Corruption Index Georgia was 66th (4.1 score), just below Turkey (61st, 4.4), the same as Croatia and above Brazil (75th, 3.7), China (79th, 3.6), India (84th, 3.4) and Russia & Ukraine (146th= 2.2)
 - According to the International Republican Institute survey, 98% of Georgians didn't have to pay a bribe in the past 12 months
 - M In Forbes Tax Misery & Reform Index, Georgia was 4th best behind Hong Kong, UAE & Qatar

Ambition: Create a fast-growing free enterprise economy that attracts investment and become regional logistical and banking hub

GDP breakdown: Trade, Logistics, Services

GDP Breakdown, Q3 2009

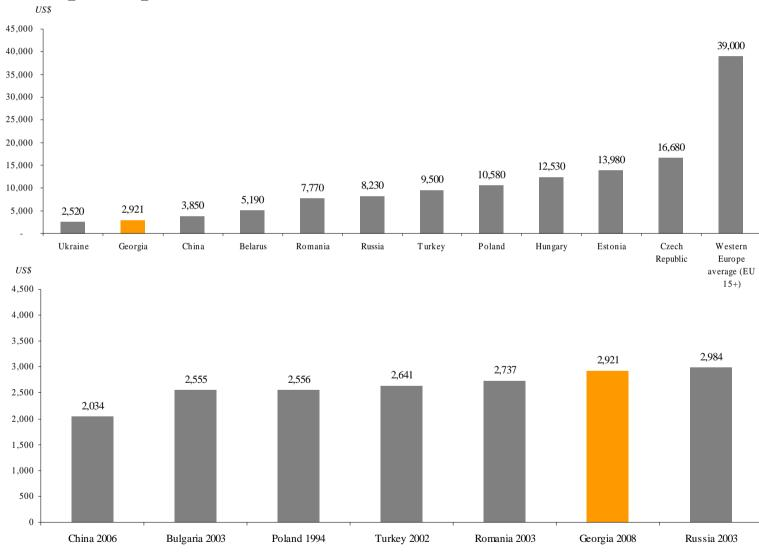






GDP per capita is low, leaving much room to climb

GDP per capita across countries

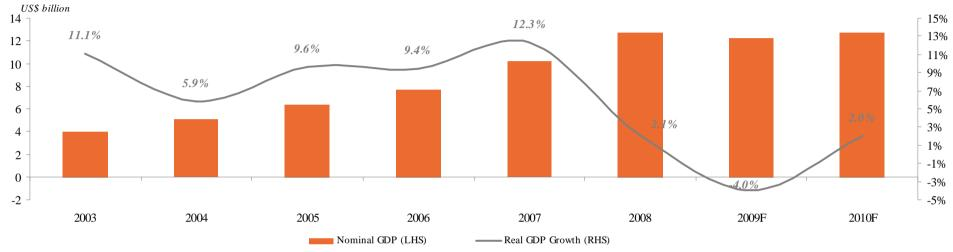


Source: IMF, National Bank of Georgia

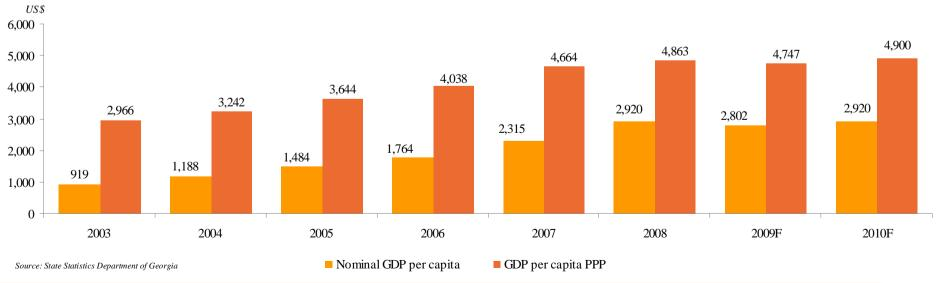


Strong economic growth before crisis ... starting again?

Gross domestic product (GDP)

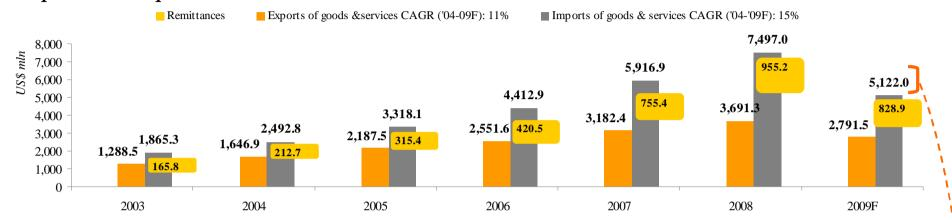


GDP per capita



Current Account Deficit

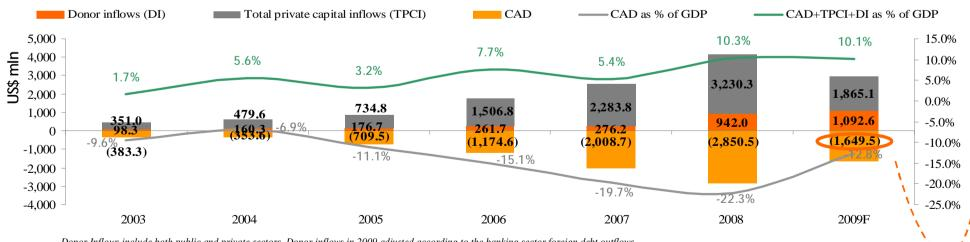
Exports and Imports*



^{*}Export and Import of goods and services

Source: Central Bank of Georgia

Current Account Deficit



Donor Inflows include both public and private sectors. Donor inflows in 2009 adjusted according to the banking sector foreign debt outflows

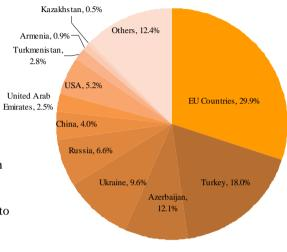
Source: Central Bank of Georgia, Minister of Finance of Georgia



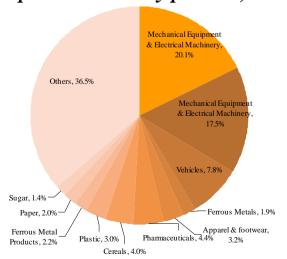
Trade structure

- ₩ WTO member since 2000
- No quantitative restrictions on trade
- Simplified customs regime since August 2006, new customs code becomes effective in January 2007
- One of the two beneficiaries of the EU GSP+ Scheme in the CIS since 2006, granting local companies the right to export 7,200 categories of goods duty-free
- As of November 2007 Georgia has entered into a free trade agreement with Turkey
- US-Georgia charter on strategic partnership envisions an update of Bilateral Investment Treaty, expansion of Georgian access to the General System of Preferences and the possibility of entry into Free Trade Agreement

Import structure by country, 2009

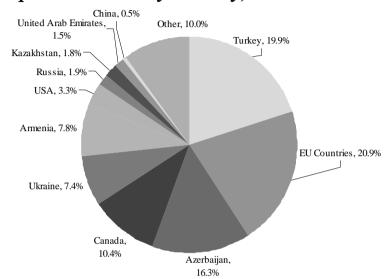


Import structure by product, 2009

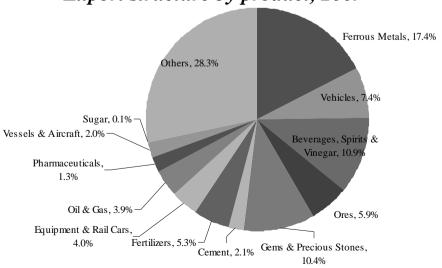


Source: State Statistics Department of Georgia

Export structure by country, 2009



Export structure by product, 2009





FDI picking up again...

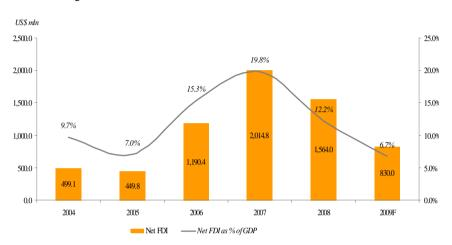
Quarterly FDI inflows



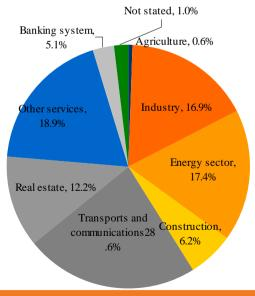
Cumulative net FDI breakdown by origin

	2004- Q3 2009	
Country	US\$ mln	%
UK	743,438	11.9%
UAE	583,076	9.4%
USA	484,902	7.8%
Turkey	515,407	8.3%
Netherlands	500,328	8.0%
British Virgin Islands	416,323	6.7%
Kazakhstan	307,651	4.9%
Czech Republic	290,804	4.7%
Cyprus	296,459	4.8%
Subtotal	4,138,387	66.5%
Other countries	2,084,856	33.5%
Total	6,223,243	100.0%

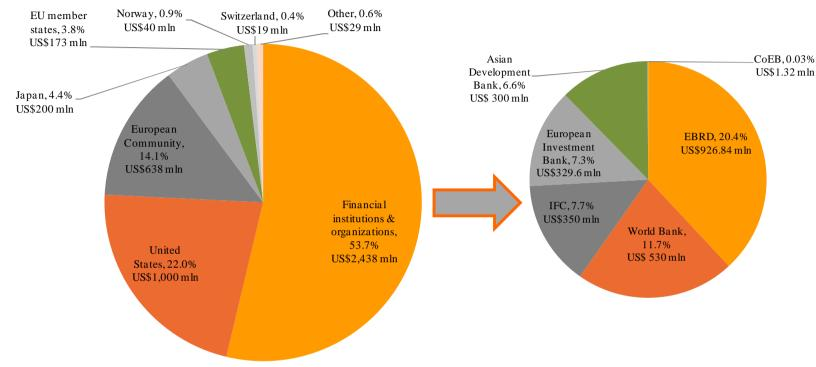
FDI Inflows



FDI breakdown by sectors (2007- Q3 2009)



...and more donor money to continue to flow



- ₹500 kv. power transmission line (EBRD, EIB, KfW)
- East-West highway improvement project (WB, Japan)
- Adjara bypass road (ADB)
- ✓ Vaziani-Gombori-Telavi road (WB)

- ✓ South Georgia road (MCG)
- Secondary and local roads (WB)
- Rehabilitation of infrastructure facilities in Batumi (KfW)
- Regional and municipal infrastructure development projects (ADB, EBRD)

Total pledged funds: US\$4.5 bn

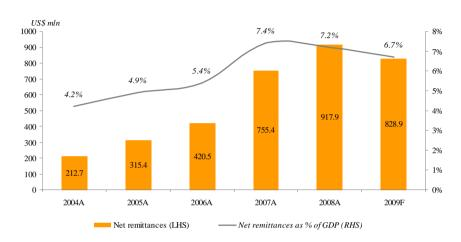
As of YE 2009 over US\$1 bn disbursed

Source: Ministry of Finance of Georgia



Net remittances

Net remittances, 2004-2009

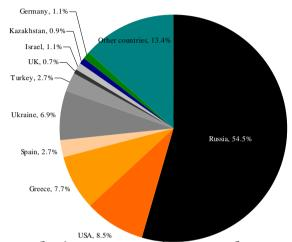


Cumulative net remittances, 2004 – 2009

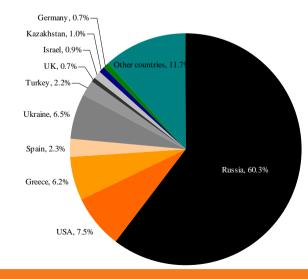
Country	US\$ '000s	% of total
Russia	1,015,697	60.3%
USA	126,199	7.5%
Greece	104,117	6.2%
Spain	39,469	2.3%
Ukraine	109,517	6.5%
Turkey	36,513	2.2%
UK	11,872	0.7%
Israel	15,761	0.9%
Kazakhstan	16,306	1.0%
Germany	12,601	0.7%
Other countries	196,299	11.7%
Total	1,684,352	100.0%

Source: National Bank of Georgia

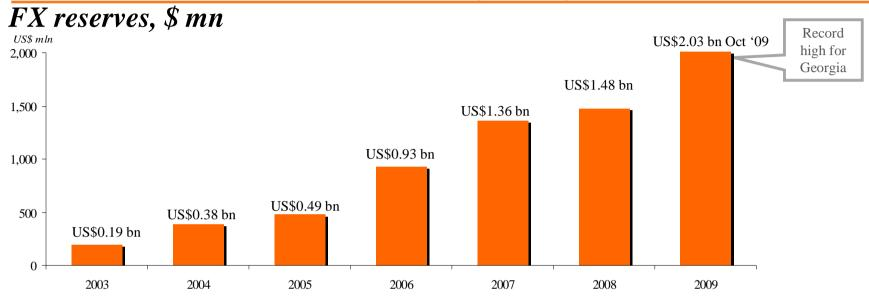
Net remittances by countries, 2009



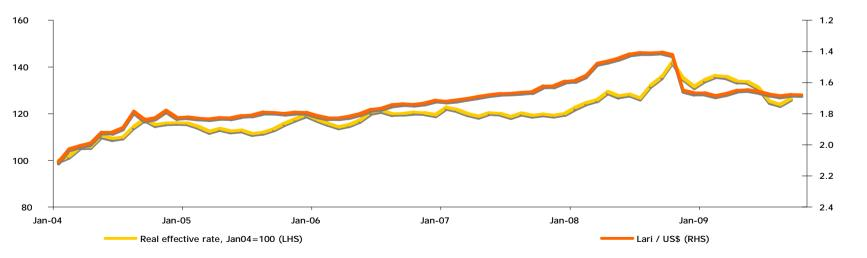
Cumulative net remittances by countries, 2004-2009



...so FX reserves rose, while inflows funded investment



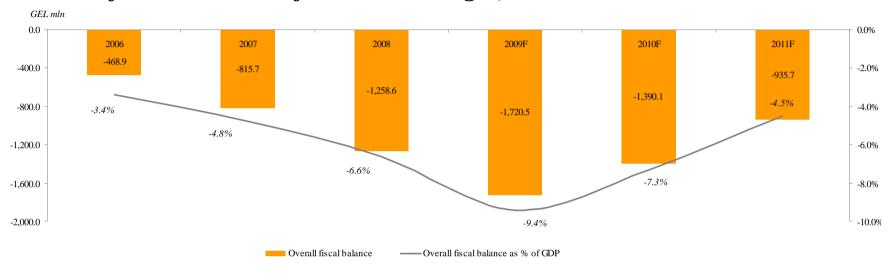
FX rates: Nominal Lari/US\$ and Real effective



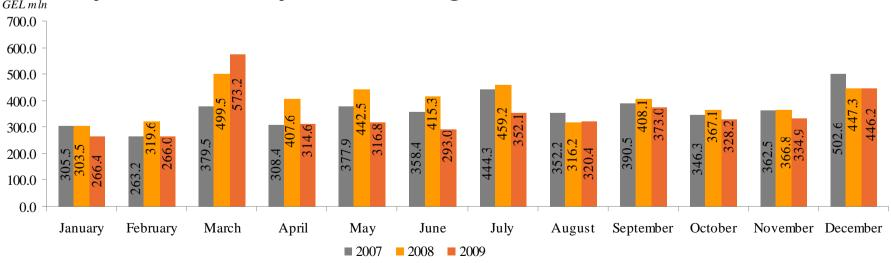
Source: National Bank of Georgia, Ministry of Finance of Georgia

Fiscal indicators: The worst seems past

Overall fiscal balance of the state budget, 2004-2009F



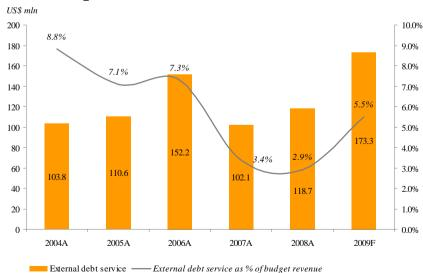
Overall fiscal balance of the state budget, 2004-2009F



Public debt

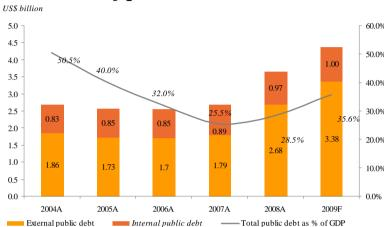
- Georgia's economy is quite unleveraged compared to other emerging market economies
- Georgia's public debt is 28.5% of GDP in 2008 down from 56% in 2003
- ✓ Paris club rescheduling in 2001 and 2004
- The external debt is all multilateral or bilateral and significant share is highly concessional
- ▼ This explains why the government debt service burden is low
- Eurobonds debut issuance of US\$500 mln in April 2008, maturity date 2013

External public debt service



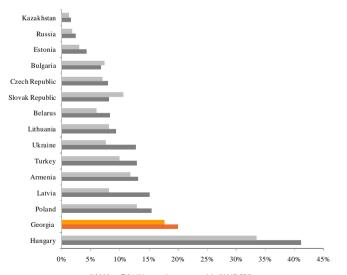
Source: "The Georgian Economy Overview", Government of Georgia Presentation, June 2009.

Breakdown of public debt



Source: "The Georgian Economy Overview", Government of Georgia Presentation, December 2009.

General government debt as % of GDP, Q1'09



© 2008 Q1 '09 general government debt/2009F GDF Source: World Bank, International Monetary Fund



Strategy & Governance

Strategic objectives: grow at the right price

More efficient

Deposit funded lending machine

Divesting of non-core assets

International operations

- Enhance operational efficiency through technological improvements:
 - Temenos T24, core banking software, acquired in October '09 is in the process of implementation; Deployment of Softscape, talent management solution, and CRIF, credit scoring solution, is under way
- Mealth Management services launched in Israel and Ukraine
- Deposits from international clients reach GEL 100 mln in '09
- Premier Banking launched for the affluent client base supported by the exclusivity of Amex Card issuing and acquiring business in Georgia
- Despite high rate of bank debt growth in '05-'09, ample room for growth with total loans/GDP under 30%; retail loans/GDP under 10%
- First stage of restructuring of equity investment business completed
 - Controlling stake in investment management company sold in Oct '09
- Scale down operations of BG Bank; leverage on corporate banking and brokerage to build trade finance business in Ukraine to capture growing (c.U\$1 bn) trade between Georgia and Ukraine
- Focus on high margin, unattended SME sector in Belarus; explore the possibility of third party investor, such as IFIs, in BNB

Challenges in 2010: Cost control and Loan book growth



A move to classical two-tier board structure

Supervisory Board

• 7 non-executive SB members; non-executive Chairman

SB members

- Nicholas Enukidze, Chairman experience: MD at Concorde, Ukrainian investment bank; ABN AMRO Corporate finance in Moscow and London, Global One Communications, VA. USA
- Ian Hague, Firebird Management LLC
- Allan Hirst, Independent Director, experience: 25 years at Citibank, including CEO of Citibank, Russia; various senior capacities at Citibank
- Kaha Kiknavelidze, Independent Director currently managing partner of Rioni Capital, London based investment fund; previously Executive Director of Oil and Gas research team for UBS
- Jyrki Talvitie, East Capital
- David Morrison, Independent Director experience: senior partner at Sullivan & Cromwell LLP prior to retirement
- Al Breach, Advisor to SB, to replace Irakli Gilauri as SB member subject to the next AGM

experience: Head of Research, Strategist & Economist at UBS: Russia and CIS economist at Goldman Sachs

Management Board

Chief Executive Officer and 8 Deputies

MB members

- Irakli Gilauri, CEO; formerly EBRD banker in Tbilisi and London, MS from CASS Business School, London
- Giorgi Chiladze, Finance; formerly CEO of BTA Bank (Georgia); Program Trading Desk at Bear Sterns, NYC
- Archil Gachechiladze, Corporate Banking; formerly Deputy CEO of TBC Bank, Georgia; Lehman Brothers Private Equity, London; MBA from Cornell University
- Avto Namicheishvili, Legal; previously partner at Begiashvili &Co, law firm in Georgia. LLM from CEU, Hungary
- Irakli Burdiladze, COO; previously CFO at GMT Group, Georgian real estate developer. Masters degree from Johns Hopkins University
- Sulkhan Gvalia, Risk; founder of TUB, Georgian bank acquired by BOG in 2004
- Murtaz Kikoria, acting CEO of BG Bank; formerly senior banker at EBRD; Head of Banking Supervision at the National Bank of Georgia.
- Mikheil Gomarteli, Retail Banking; 10 years work experience at BOG
- Nick Shurgaia, International Business; previously CEO of VTB Georgia, Senior Banker at EBRD, London; MBA from LBS





FY 2009 and Q4 2009 results highlights

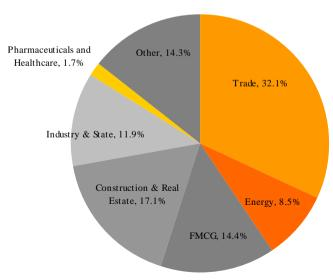
Assets

- ▼ Total assets declined by 9.8% in 2009
- Gross loans declined by 14.9% in 2009
- Gross loans grew 1.7% qo-q in Q4 09
- Liquid funds increased by GEL 180 mln, 35%, to GEL 700 mln in 2009
- **GEL 360 mlm** of excess liquidity at YE 2009
- Goodwill of GEL 70 mln written-off in O4 2009, of which GEL 68 mln associated with Ukraine

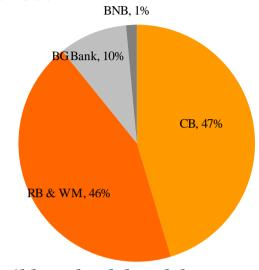
Total assets



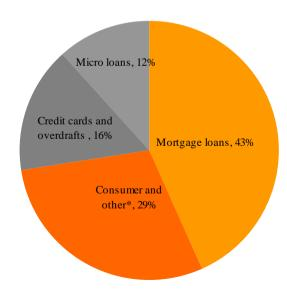
Corporate loan book breakdown



Loan book

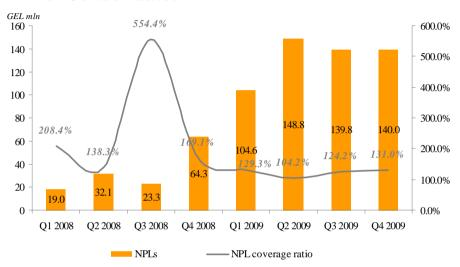


Retail loan book breakdown

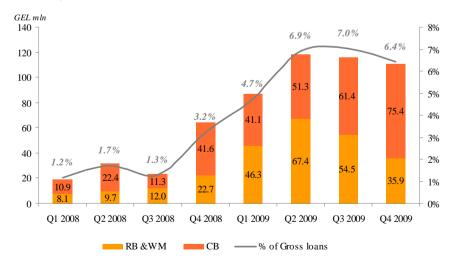


Loan portfolio quality

NPLs Consolidated



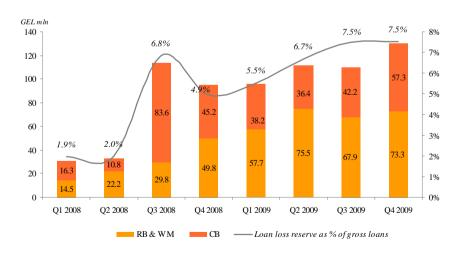
NPLs, BoG Standalone



Loan loss reserve, Consolidated



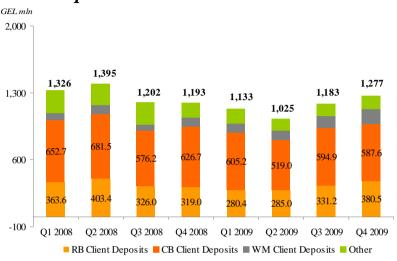
Loan loss reserve, BoG Standalone



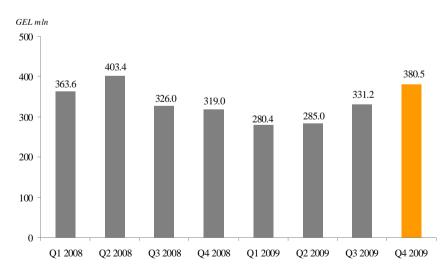
Liabilities

- Total Client deposits grew by 7% in 2009
- WM client deposits grew 68.6% in 2009 (24.1% q-o-q in O4 '09)
- RB client deposits grew 19.3% in 2009 (14.9% q-oq in Q4 2009)
- CB client deposits declined 6.7% in 2009 (1.2% q-o-q in Q4 2009)
- GEL 225 of
 Borrowed funds
 repaid in 2009,
 resulting in 20%
 decrease y-o-y
- GEL 100 mln decline in Shareholders' equity in 2009 due to 2009 loss associated with Ukraine, markdowns of real estate and investment

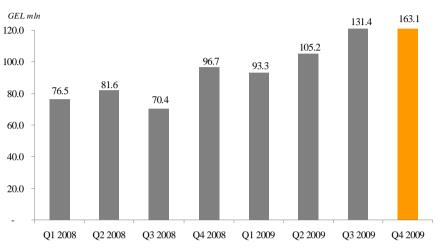
Client deposits



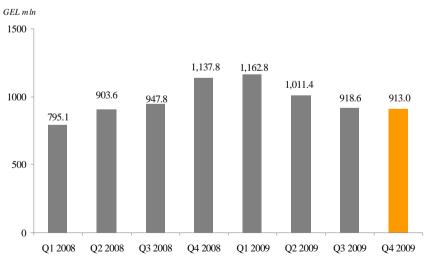
Retail banking deposits



Wealth Management deposits

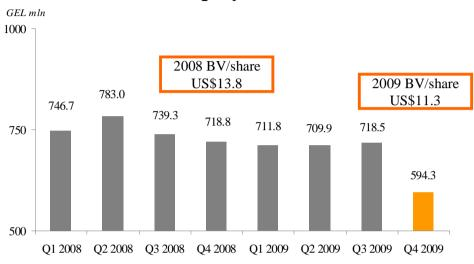


Borrowed funds

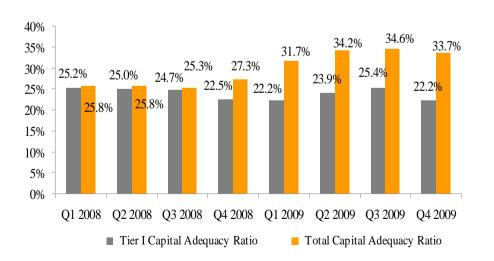


Equity & Capital adequacy

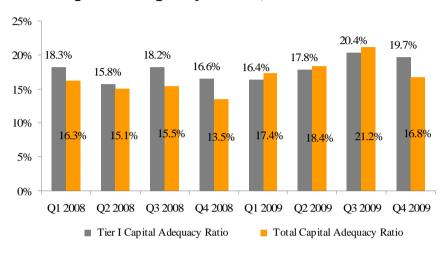
Total Shareholder's equity



BIS capital adequacy ratios, BoG Consolidated



NBG capital adequacy ratios, BoG Standalone



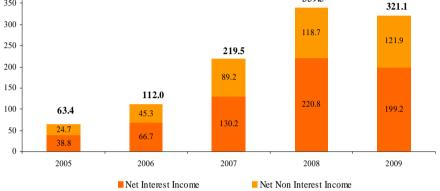
Highlights

- Total Capital Adequacy Ratio of Bank of Georgia Standalone at 16.8% in Q4 2009
- Tier 1 Capital adequacy Ratio of Bank of Georgia Standalone at 20.4% in Q4 2009 2009
- Both ratios by NBG standards

Revenue

- 2009 Net Interest Income declined by 5% and interest expense was largely flat
- In Q4 2009 Total 250 operating 200 Income/Revenue was GEL 79.5 mln (+0.2% q-o-q) 50
- In 2009 Total operating Income/Revenue was GEL 321.1 mln (-5.4% y-o-y)
- Georgia accounts for 91.1% of total consolidated revenues, BG Bank 6.3% and BNB 2.6%

Revenue GEL mln 400 350 300 250

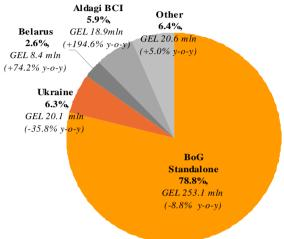


339.5

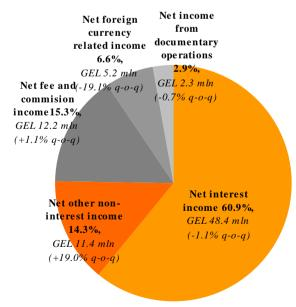
Revenue, quarterly



Revenue by segments



Composition of revenue Q4 2009



Revenue cont'd

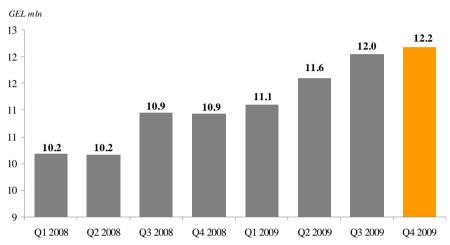
Net Foreign Currency related income decreased by 42.6% in 2009, due to the decline in trade activities in Georgia by c.30% & exceptionally high FX Income in Ukraine in O4

Income from documentary operations increased by 34.3 % in 2009

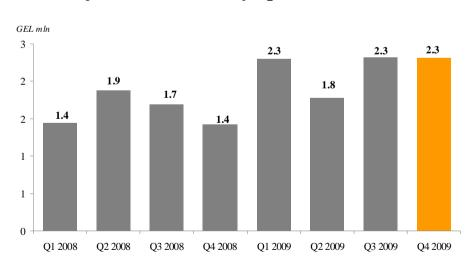
08.

Net Other
Non- Interest
Income
increased by
126% in 2009,
mostly due to
the increases in
brokerage and
insurance
income

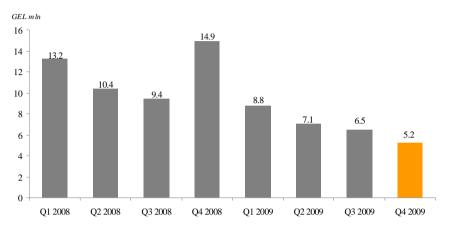
Net fee & commission income



Income from documentary operations



Net foreign currency related income



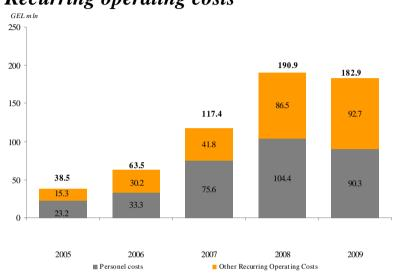
Other non-interest income



Costs

Recurring operating costs

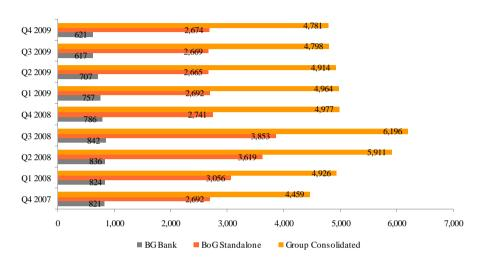
- Total
 Recurring
 Operating
 costs decreased
 by 2.0 y-o-y in
 2009
- Non Net Non-Recurring
 Costs of GEL
 108.6 mln
 driven by
 goodwill writedown
 associated with
 BG Bank
 (GEL68 mln)
 and mark down
 of real estate
 and
 investments



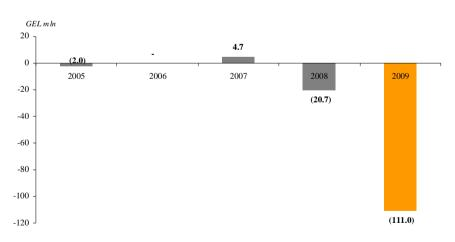
Recurring operating costs



Employees



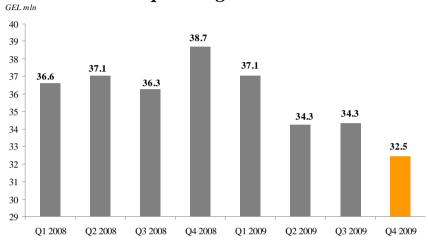
Net non-recurring costs



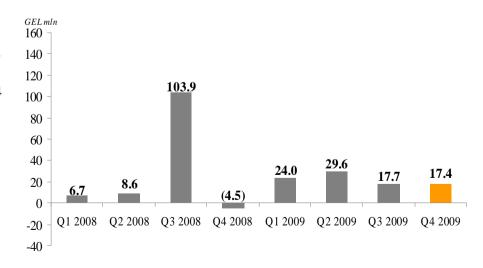
Operating profit, Provision expense

- Consolidated
 Net provision
 expenses
 improved by
 8.0% q-o-q
- Bank of
 Georgia
 Standalone Net
 provision
 expenses
 declined by
 1.9% q-o-q
- BG Bank's Net provision expense improved by 37.2% q-o-q which drove overall changes higher
- Net loss for Q4 2009 was GEL 102.4 mln. 2009 2009 Net loss was GEL 99.0 mln

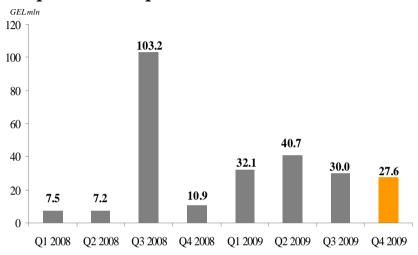
Normalized net operating income



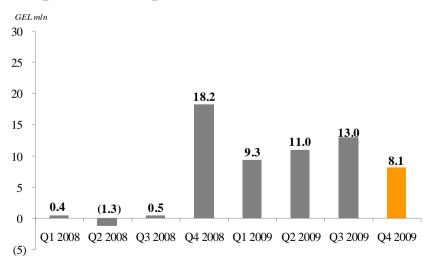
Net provision expense BoG Standalone



Net provision expense BoG Consolidated

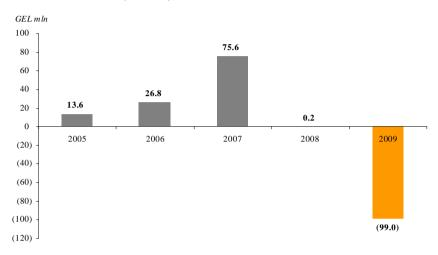


Net provision expense BG Bank Standalone

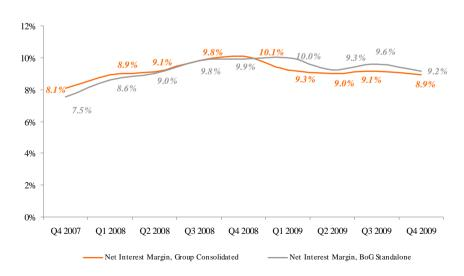


Profitability & Selected Ratios

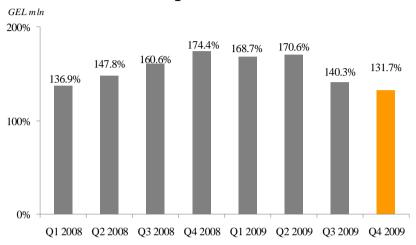
Net Income (Loss)



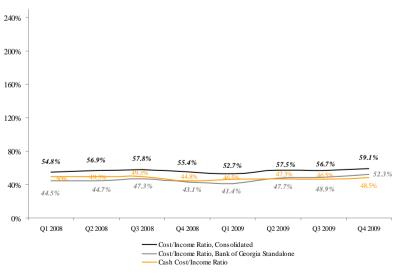
Net interest margin (annualized)



Net loans/Client deposits



Cost Income Ratio*



*Normalized for Total Non- recurring costs

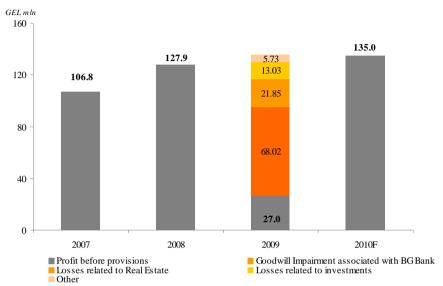




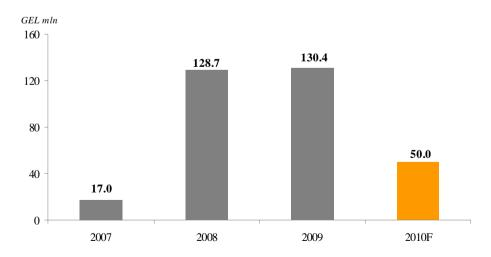
Management target for 2010

Targeted financial performance 2010

Target pre-provision profit 2010



Target net provision expense 2010



Assumptions

- 2010 real GDP growth of 2%* in Georgia
- 2010 inflation rate of 3.2%* in Georgia
- The GEL/US\$ exchange rate remains stable during 2010
- Geo-political stability is sustained in the region

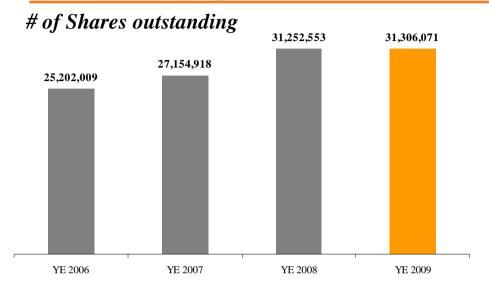
* IMF Estimates





Intention to pay dividends

Intention to pay dividends for 2010



- The new dividend policy will serve to further increase capital management discipline as we consider investing in our growth going forward
- Estimated dividend payout for 2010 performance GEL 9.4 million

- The Bank intends to propose the establishment of a progressive dividend policy at the 2010 AGM
- The intention is to recommend GEL 0.30 dividend per share in 2011 in respect of 2010 financial year performance
- Dividend payment is subject to management achieving 2010 financial targets outlined above
- The Bank anticipates increasing the dividend payment in the future

The new dividend policy is to set dividend payments while taking into consideration the need to maintain proper balance between the ability to finance growth and preserving progressive dividend

Summary

- Operating environment in Georgia is improving and 2010 looks promising for Bank of Georgia:
 - MPLs stabilized − 0.1% q-o-q decrease in Q4 2009
 - Consumer confidence and economic activity is increasing with a 16% increase in client deposits in Q3 2009 and 8% q-o-q increase in client deposits in Q4 2009
 - National Bank of Georgia has highest FX reserves in Georgia's history US\$2+ bn, a 56% increase in FX reserves YTD
 - A 12% y-o-y growth of VAT, a highly correlated measure to GDP, in January, suggests a healthy economic growth trend, that may result in higher than estimated 2% growth of 2010 GDP
- We came out strong from the downturn and are well positioned to take advantage of our high liquidity and strong capital to achieve growth at the right price....
-by implementing our strategy to become more efficient, deposit funded lending machine

Caution Regarding Forward-Looking Statements

This presentation contains statements that constitute "forward-looking statements", including, but not limited to, statements relating to the implementation of strategic initiatives and other statements relating to our business development and financial performance.

While these forward-looking statements represent our judgments and future expectations concerning the development of our business, a number of risks, uncertainties and other factors could cause actual developments and results to differ materially from our expectations.

These factors include, but are not limited to, (1) general market, macroeconomic, governmental, legislative and regulatory trends, (2) movements in local and international currency exchange rates, interest rates and securities markets, (3) competitive pressures, (4) technological developments, (5) changes in the financial position or credit worthiness of our customers, obligors and counterparties and developments in the markets in which they operate, (6) management changes and changes to our group structure and (7) other key factors that we have indicated could adversely affect our business and financial performance, which are contained elsewhere in this presentation and in our past and future filings and reports, including those filed with the NSCG.

We are under no obligation (and expressly disclaim any such obligations) to update or alter our forward-looking statements whether as a result of new information, future events, or otherwise.

Contact

Irakli Gilauri
Chief Executive Officer
+995 32 444 109
igilauri@bog.ge

Macca Ekizashvili

Head of Investor Relations
+995 32 444 256

ir@bog.ge